







# Project Team



**Francis Kang** 

M-NCPPC DPR LA/Project Manager

Francis.Kang@pgarks.com



Joseph "JJ" Arce

M-NCPPC DPR Park Planner

Joseph.Arce@pgparks.com



**Steve Lienesch** 

GameTime Representative.





## Tell us about you!

Q1. Zip Code

Q2. Tell us about the age of children in your household.

(Select all that apply)

- a) 2-5
- b) 6-12
- c) 13-15
- d) 16-18





## Tell us about you!

#### Q3. How do you describe your ethnicity?

- a) Black or African American
- b) White
- c) Hispanic or Latino
- d) Asian or Pacific Islander
- e) Native American or Alaska Native
- f) Biracial or Multiracial
- g) Prefer Not to Say
- h) Other

#### Q4. How would you describe your gender?

- a) Male (including transgender men)
- b) Female (including transgender women)
- c) I prefer not to say
- d) Other
- Q5. Do you or your family have any ADA/Disability/Special accessibility needs (Physical and/or mental)?
  - a) Yes
  - b) No
  - c) Other





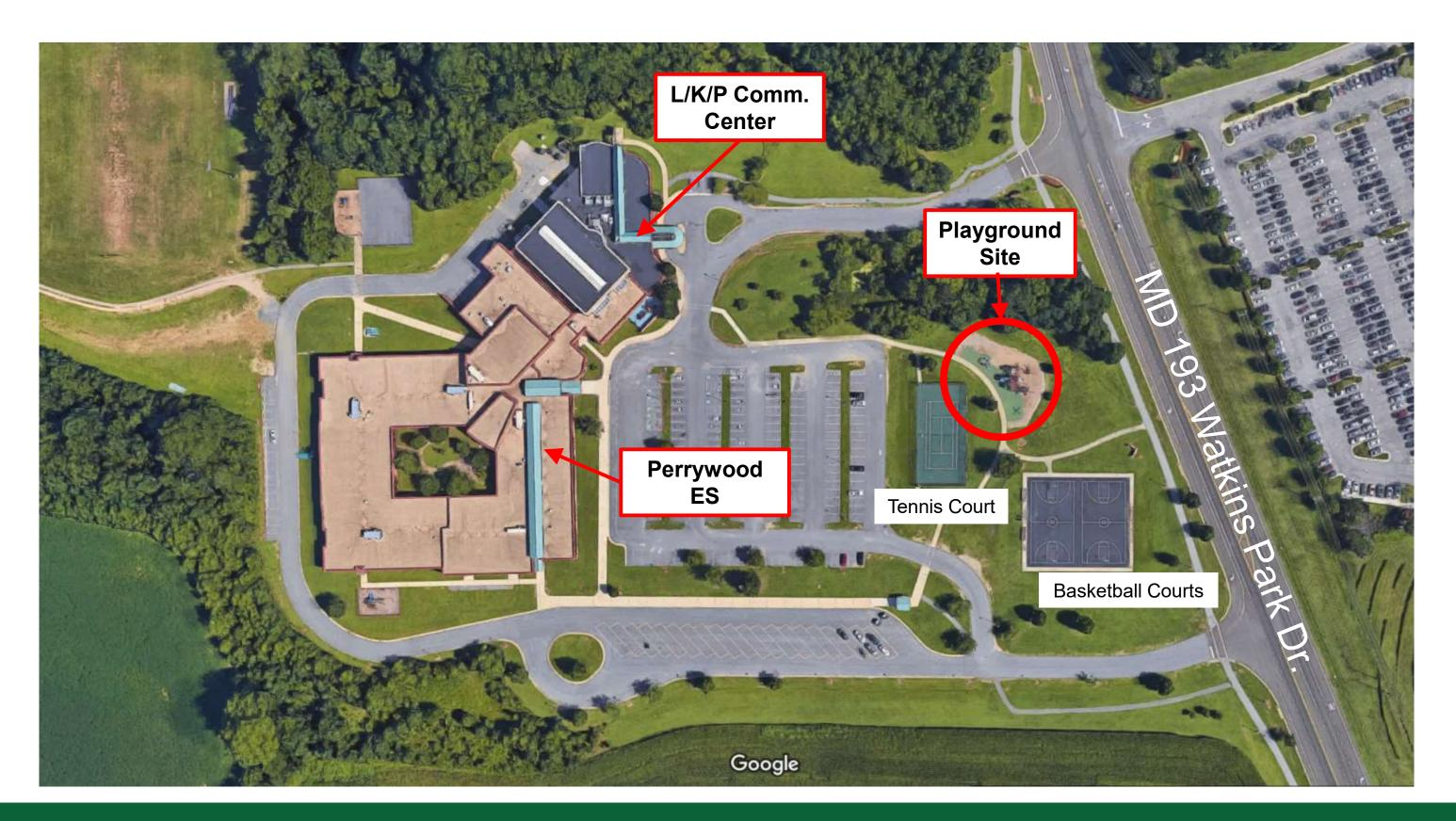
























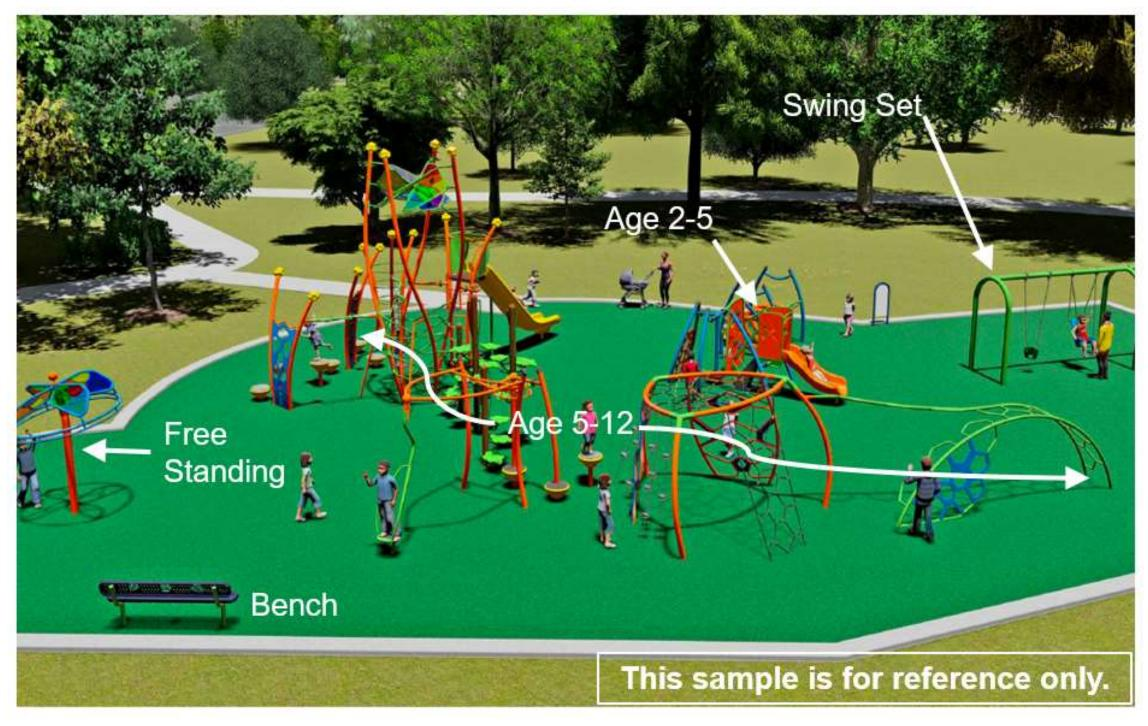
**Existing Playground Conditions** 





- Good ADA access
- 5,000 sqft in size
- Slope on perimeter
- 3 play structures, no swings





New playground will include:

- 5,000 sqft play area
- Two main play structures: one for ages 2-5 and one for 5-12
- Swings and at least one free standing play structure
- 4' height perimeter fence
- Surfacing: Engineered Wood Fiber
- Meets ADA requirements and inclusive play






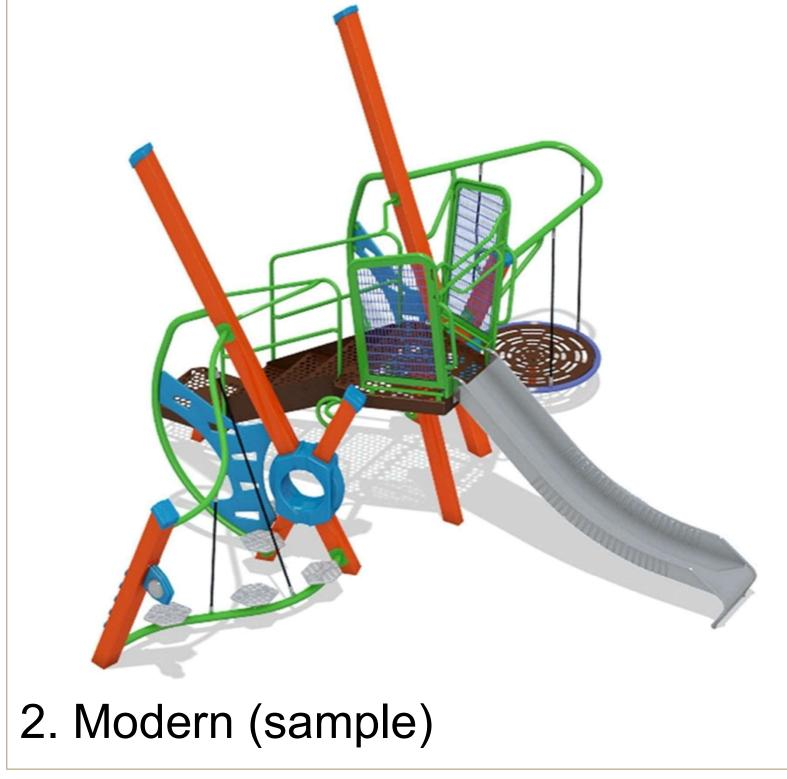
### **Example Projects**











Q6: Design Style for Ages 2-5 Play Structure (CHOOSE 1)



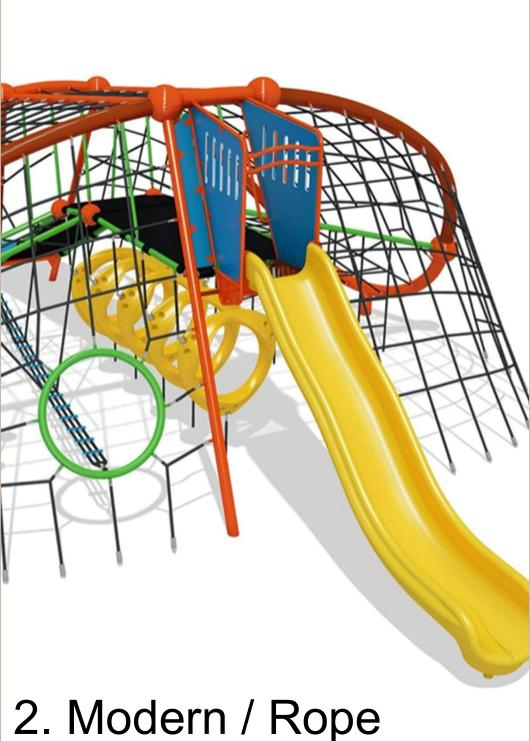




**Q7: Swing Set for Ages 2-5** (CHOOSE 1) \*Swing set will have another bay with 2 belt seats for older ages









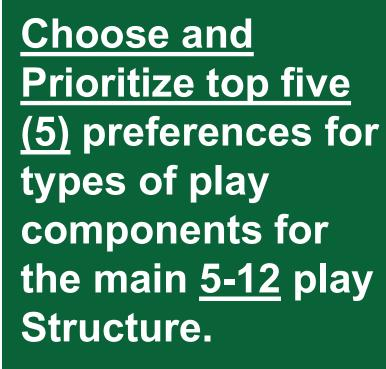
Q8: Design Style for Ages 5-12 Play Structure (CHOOSE 1)



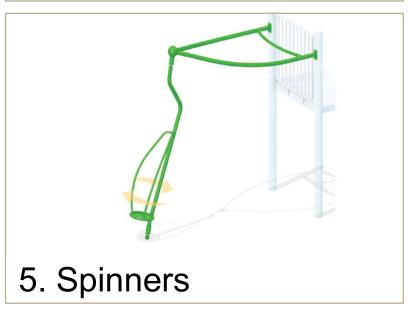








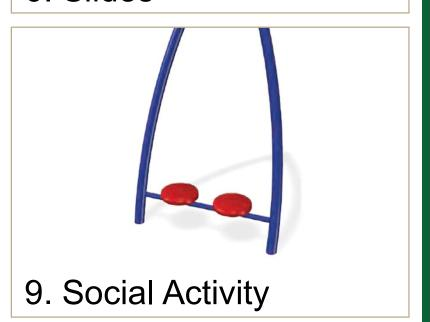












\*These are <u>examples</u> of equipment. Exact pieces will be chosen to complement the overall design and function of the playground





1. Upper body



2. Wall/Rock Climber



3. Metal Wire Climber







4. Play panel



5. Spinners



6. Slide













8. Musical Instruments 9. Social Activities






















Q10:

Choose and
Prioritize top
three (3)
preferences for
free standing play
structures.

\*These are the actuall pieces that will be installed. Colors will be chosen to complement the rest of the playground.



















6. Deco Rider















## **Next Steps**

1. Online Survey

Closes in 2 weeks (Friday, March 4, 2022)

**Project Website:** 

https://www.pgparks.com/5201/LargoKetteringPerrywood-Community-Center

- 2. Concept design for comments
- 3. Construction Fall 2022







